TGAN

transphorm

Leading the GaN Revolution

Fiscal Q1'23 Investor Update

August, 2022 | NASDAQ: TGAN

Safe Harbor Statement

- This presentation is made solely for informational purposes, and no representation or warranty, express or implied, is made by Transphorm, Inc. ("Transphorm") or any of its representatives as to the information contained in these materials or disclosed during any related presentations or discussions. This presentation is intended solely for the purposes of familiarizing investors with Transphorm. This presentation is not an offer to sell nor does it seek an offer to buy any securities.
- This presentation contains forward-looking statements. All statements other than statements of historical fact contained in this presentation, including statements regarding Transphorm's business strategy, plans and objectives for future operations, expectations regarding its total addressable market, products, and competitive position, are forwardlooking statements. The words "may," "will," "estimate," "expect," "plan," "believe," "potential," "predict," "target," "should," "would," "could," "continue," "believe," "project," "intend" or similar terminology are intended to identify forward-looking statements, although not all forward-looking statements contain these identifying words.
- Transphorm may not actually achieve the plans, intentions, or expectations disclosed in these forward-looking statements, and you should not place undue reliance on these forward-looking statements. These statements are based upon

- management's current expectations, assumptions and estimates, and are not guarantees of future results or the timing thereof. Actual results may differ materially from those contemplated in these statements due to a variety of risks and uncertainties, including risks and uncertainties related to Transphorm's business and financial performance and cash flows and its ability to reduce operating losses and achieve profitability, attract and retain customers, continue commercial production, continue to access funding sources to finance operations, continue having access to third party manufacturers, develop new products, enhance existing products, compete effectively, manage growth and costs, and execute on its business strategy. The following-looking statements contained in this presentation are also subject to other risks and uncertainties, including those more fully described in our filings with the Securities and Exchange Commission, including our Quarterly Report on Form 10-Q for the quarter ended June 30, 2022, filed with the Securities and Exchange Commission on August 15, 2022
- The information contained herein is provided only as of the date on which this
 presentation is made and is subject to change. Transphorm is not under any
 obligation, except as may be required by law, to update or otherwise revise the
 information after the date of this presentation. Transphorm has not independently
 verified the statistical and other industry data generated by independent parties
 and contained in this presentation and accordingly cannot guarantee their
 accuracy or completeness.



Key Investment Highlights

GaN Power Semiconductor Pioneer and Leader

Disruptive Technology

GaN Enables Next Generation Power Conversion Solutions – 99% Efficiency¹, 50% More Compact/Lightweight, Lower System Cost

Large Market Opportunity

Transphorm's GaN Solutions will Enable the Future of Electric Vehicles and Fast-charging for 5G – Contributing to GaN TAM growing to \$6B² in 2026

Validation From Blue Chip Partners and Customers

Including KKR, SAS, Nexperia, Yaskawa, Marelli, Microchip, Diodes and the U.S. DoD(Navy), DOE



Ramping Commercially with Strong Manufacturing Base

Technology and Product Development completed, Integrated Manufacturing, \$24.1M FY-22 Revenues, Target >50% LT CAGR

Best-In-Class Differentiated GaN Technology + Industry's Strongest IP Position

IP Portfolio Appraised in Excess of \$200M³ Leader in Quality + Reliability, > 60 Billion Field hours, Silicon-like Reliability⁴ TGAN FET: Higher performance, easy to interface

Team Led by World-Renowned GaN Experts

Proven Leadership, 18 PhDs and Over 300 Years of GaN Expertise

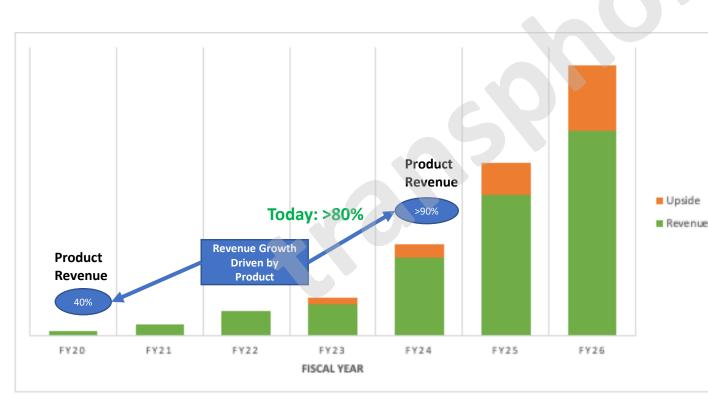
31 Measured TGAN >99% efficient power stages, commercial implementations2 See slide 10 on GaN TAM Analysis

3 2021 Analysis done for GaN portfolio using Intracom Group Intellectual Property Solutions' patent valuation models based on 27 independent criteria, value consists of Transphorm's owned or exclusively licensed patents (non-exclusive patents not included)
 4 Based on field performance, low power and high power GaN, FIT (Failure in Time) < 0.2 per Billion hours



Target Operating Model

Building a High-Growth, Product Driven Cash Generating Business



Operating Guidelines:

- Rapid top-line growth and GaN adoption across multiple end markets
- OpEx for continued development of best-in-class products and IP portfolio
- CAPEX investment for increased scale

10% +

transphorm

NASDAQ: TGAN

e	Target Model:	
	5-year CAGR range:	50%+
	Gross Margin:	40%+
	Operating Margin:	20%+

Free Cash Flow:

4

Targeting \$3 Billion Power Market Opportunity in 2023

Upside to TAM from Electric Vehicle Powertrain starting in 2025

End Market Applications and GaN Benefits

	Near Term		Long Term
Power Adapters Compute	Data Center Comm Infrastructure Crypto-Mining	Broad Industrial	2W-3W-4W EV and Charging + EV Powertrain from 2025

- Fast charging
- Lower thermals/ smaller form factor
- Lower system cost
- Ability to double available power in standardized server and 5G telecom form factors
- Enable Titanium-class efficiency EU requirement
- Reduces size/weight of systems
- More efficient charging for battery and/or batterypowered equipment and vehicles

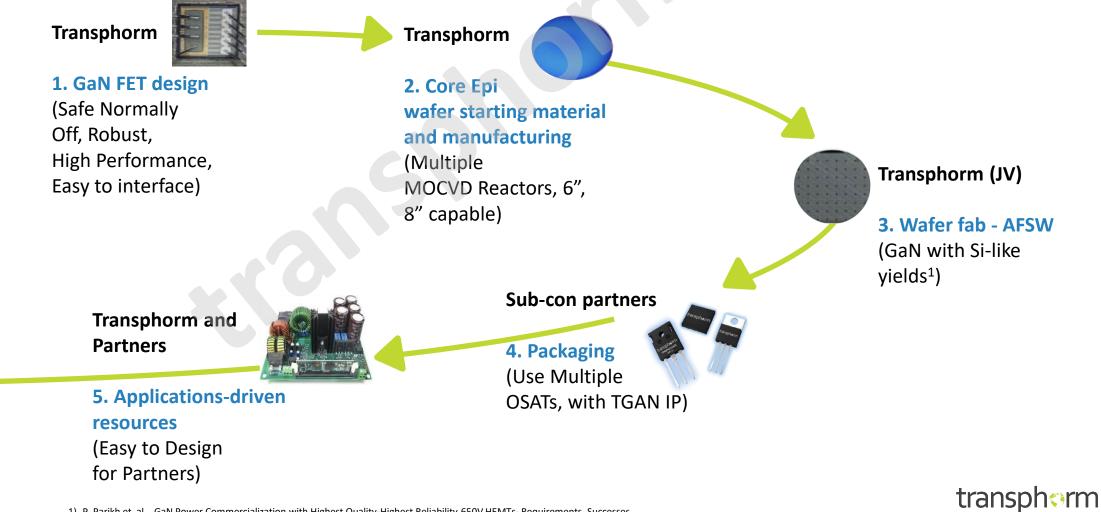
- Reduces size/weight of onboard chargers, power converters and power inverters
- Resulting in longer distance per charge





TGAN Owns GaN Wafer Production Supply Chain

Asset-Light, Vertically Integrated Manufacturing Driving Innovation



NASDAQ: TGAN

 P. Parikh et. al., GaN Power Commercialization with Highest Quality-Highest Reliability 650V HEMTs- Requirements, Successes and Challenges, 2018 IEEE International Electron Devices Meeting (IEDM), Dec 2018

TPH GaN vs. e-mode GaN: Why We Win!

Key Factors	Silicon MOSFET	e-mode GaN	Transphorm GaN FET
Ease of use (std. drivers, agnostic to controllers)			
Size (form factor) and Speed (frequency)			
erformance (efficiency) ¹			
dded BoM components (cost ⁾²			
eliability and Robustness ³			



^{1,2}Based on multiple public and internal reference designs, https://www.transphormusa.com/en/reference-design/tsadp-sil-usbc-65w-rd/
 ³Impact of OFF-state Gate Bias on Dynamic R,on of p-GaN Gate HEMT (33rd ISPSD, 2021)

TGAN FET: Higher Range, Reliability & Performance Spanning Low to High Power

Why Transphorm Wins:

- Transphorm adopted in many more markets
- "e-mode" input interface is weaker hard to operate in widely used TO Packages for higher power
- Superior Dynamic performance from TGAN FET *Higher* performance, from *smaller* GaN die
- Proven reliability & manufacturing for scaled device 10 kW capable single GaN device in production
- Higher power => higher energy and emissions impact, e.g. Blockchain consumes 120 TWH, TGAN's 1% efficiency gain => 1TWH. Direct TGAN Impact: > 125 lbs of CO2 emissions / TGAN Device2, >50,000 metric tons in 2022 alone (single market application!)

	In Production	In Production ¹					
Markets	GaN e-mode or "IC"	GaN FET	Power Range TGAN Wins				
Adapters	~	\checkmark	30-250W				
Datacenters	×	\checkmark	800-3200W				
Gaming (Desktop)	×	~	1600W				
Blockchain	×	~	1600-3600W				
Industrial (≥ 500 W)	×	~	500-3000W				
Aerospace	×	~	420-1200W				

1. Based on our best knowledge of released products and in volume production with customers' systems

2. Based on existing rectifiers with 92% efficiency | Source: EPA estimated one kWh produces 1.52 pounds of carbon dioxide (excl. line-losses).



8

Customers Select Transphorm GaN – Adapters & Chargers, 60 design-ins

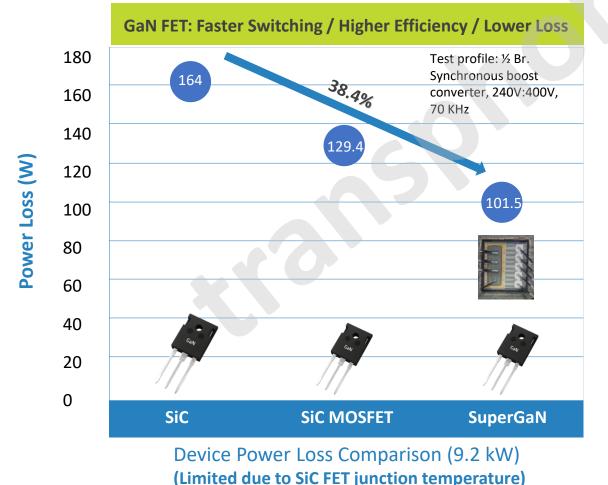


9

NASDAQ: TGAN

Transphorm GaN FET Outperforms the Competition

SuperGaN[®] offers reduced power loss (25-38%) over SiC FETs



Recent 3rd party independent validation: 15-20% loss reduction (0.5-1% point efficiency improvement) at 5 kW in a resonant converter ¹

1. PCIM 2022, Technical Paper, Alejandro Llop et. al., "A Comparison among Wide Bandgap Devices using a CLLLC Bidirectional Resonant Converter"



Customers Select Transphorm GaN – High Power

Efficient, Reliable, Highest Performance, East of Drivability and Designability



"The Corsair AX1600i is the **best PSU** that money can buy today, period."

tom'sHARDWARE



"Transphorm's GaN in a totem-pole PFC configuration proved the **most reliable**, **highest performing** solution possible today,"



"Ease of drivability and designability does not require custom drivers. Proven reliability— JEDEC and AEC-Q101"

"Based largely on the power semiconductors' proven quality and reliability as well as the team's reputation for successful collaboration," "Wo the me Tran is h

"We're expanding the reach of **medical care**, and Transphorm's GaN is helping us do it"

NEW

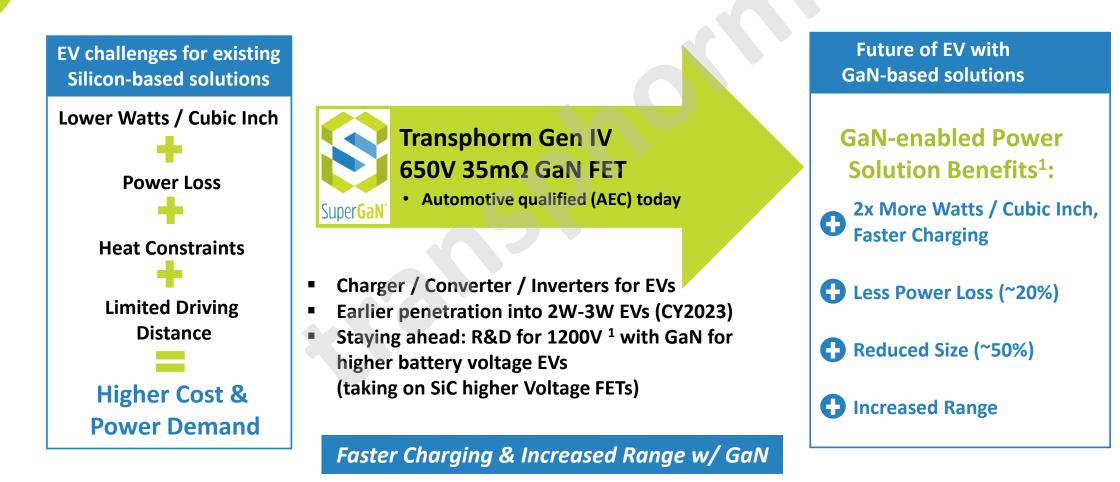


GaN benefit of low switching loss, 1st gaming psu with GaN in ASUS



NEW

GaN Enables Future of Next-Gen Electric Vehicles: 2W/3W/4W



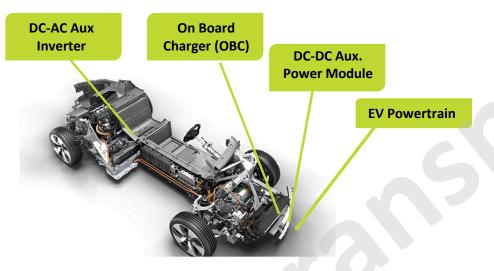
 Program Management Update: January 2016, High efficiency high-density GaN-based 6.6kW bidirectional on-board charger for PEVs DOE Award number DE-EE0006834

transphorm

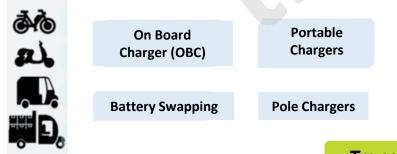
NASDAQ: TGAN

Accelerating Opportunity for GaN Enabled Power in EV

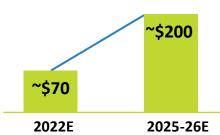
<u>1. GaN Opportunities in EV, 4W</u>



2. GaN Opportunities in EV, 2W, 3W



1. Addressable GaN \$ Content/EV, 4W²



- Well-positioned for automotive opportunity with leading products, strategic partners
- EV Adoption increasing to 32 million (44 million -hyper adoption) vehicles by 2030¹

2. EV 2W, 3W Market

- TGAN FET already proven in battery-swapping
- Potential to address 75 Million 2W/3W WW (Asia dominated)³, \$8-10/vehicle

transphorm

NASDAQ: TGAN

Transphorm GaN AEC-Q101 (Auto) Qualified NOW

13 1 IHS and Goldman Sachs Global Investment Research

2 Transphorm company internal estimates, 2022 includes OBC/DCBC, 2025 includes inverter (100kw) 3 30m E-bikes in China, 30m motorcycles in Asian market potential to be EVs (Motocycledata.com, Statista)

Strong QoQ of Product Revenue Growth

- Maintaining leadership in higher power markets / 1-5kW segment (1 large device ~ 8 smaller Adapter/charger devices): Across the board wins and continued supply in gaming, blockchain, energy, medical
 - >60% revenues from high power
- Gain share in Adapter/chargers with proven superior performance, strong solutions partners



NASDAQ: TGAN

Key Business Focus – Scaling Product Revenue

Focus on 1) Expanding Capacity 2) Supply Chain and 3) Product Revenue Growth,

Key focus area	Achieved	Comments / Upcoming
1. Revenue/Products	✓ \$4.4M Products (Total \$5.2M)	10th sequentially higher QuarterRecord backlog in place
2. Adapters/Chargers: Design- ins, Production, Solutions (45W – 250W)	 ✓ Design-Ins: 60 (several added) ✓ In Production: >20 ✓ Solutions/Ref designs: >12 (7 new Ref Designs) 	 Phihong Win shows design, performance leadership Easy to use, no added driver, Small die vs. e-mode Continued POs at major Tier 1s (Laptop, E-retailer)
3. High power: Design-Ins, Production, Ref. Designs (300W- 4kW)	 ✓ Design-Ins: >35 (several added) ✓ In Production: >15 ✓ Eval kits/Ref designs: >8 (1-4kW) 	 >60% of revenue High Power Execution on >500K units PO for 3kW+ Expand, Penetrate new segments, Lead
4. Product SKUs and Qualification	 Total: 17 (AEC qualified: 3) – new D2 Pak SMD 1200V R&D Demo – higher performance vs. SiC (ISPSD – IEEE conference, May 2023) 	 Broadest offering (650/900V), Compact surface-mount & thermally robust TOs Next: Gen5 AEC qualification
5. Capacity Proof Points	 ✓ Packaging capacity in place (only in industry for PQFN through TO packages) ✓ Expanding and acquiring new epiwafer capacity 	 Continued emphasis on supply chain management Epi Reactors – Bring existing capacity online and acquire additional reactors (and online in 2nd half of CY23) Wafer Fab – Add capacity (at JV) in 2023

Key Business Update – Strategic Partnerships

Manufacturing Capacity Increase, Partnerships

- Acquired 2 additional reactors, online in second half CY-2023
- Global Wafers (Partner) Agreement formally signed, additional \$5m equity via recent Greenshoe.
 - Further epiwafer expansion
- AFSW Fab (Transphorm's JV) Managing with GaNovation (Financial-Strategic partner) and investing for CY-2023 to be ready for increasing demand

Industrial and Automotive

- Yaskawa (Industrial) Program aligned for cost effective innovative solutions for robotic applications
 - Pending \$0.75m development funding completed (July'22)
- Nexperia (Automotive focus) Continued epi and fab wafer supply, next milestone Gen5 AEC qual
- Japan Automotive: Continuing design-ins with other Japan EV, for CY 2024-25, dc-dc and obc opportunities
 - Started initiatives in EV 2-Wheeler/3-Wheeler (Asia) for faster EV (CY2023) revenue

Government Revenue and Epi Business

- Navy and Govt. Programs –Billing \$0.7m in FQ1'23, current program wraps up in FQ3'23, and now targeting follow-on in FQ4'23. Complete 1200V ARPA-E effort.
- Manufacturing Funding Position for CHIPS act funding to expand US Epiwafer manufacturing









Key Financial Highlights

Record Product Revenue, Stable EPS, TGAN now on NASDAQ

	Q1 FY23	Q4 FY22	Commentary
Revenue	\$5.2m (85% Product)	\$4.9m (80% Product)	 10 successive quarters of revenue growth Total Revenue increased 5% from Q4, 60% from Q4 FY22 Product revenue increased 10% from Q4, 101% from Q4 FY22
Gross Margin	21.5%	23.1%	 Impact of some cost increases, investment in COG's team Reduced Government income
OPEX (non-GAAP)	\$5.4m	\$4.7m	 \$0.7m increase in quarter Increases in personnel, G&A (legal, K costs)
EPS (non-GAAP)	(\$0.08)	(\$0.08)	Stable EPS Q to Q
Stockholders Equity	\$4	2m	 \$43.1m cash and cash equivalents Greenshoe adding \$16m to balance sheet before fees
Operational Notables			 Record quarterly product bookings Backlog in place to support growth Strong hiring continues across the company Increased liquidity from trading volumes

Positioned to Grow Across Multiple Segments



- Multiple revenue streams in place
- Growing production across multiple segments
- Shipped > 1M units in December 2021
- Continued investment in growth across all aspects of the company
- Investing in capacity increases

- Broad market inflection point
- Ramping revenue across consumer, data centers and blockchain segments
- Continue to scale capacity aggressively
- Initial wins in EV 2W/3W/4W segments
- Continued government contracts

- Continued momentum and broad market expansion
- Automotive adoption growth
- Leader in High Power, EV, Consumer segments
- Positive cash flow generation
- Execute to target model

Key Investment Highlights

GaN Power Semiconductor Pioneer and Leader

Disruptive Technology

GaN Enables Next Generation Power Conversion Solutions – 99% Efficiency¹, 50% More Compact/Lightweight, Lower System Cost

Large Market Opportunity

Transphorm's GaN Solutions will Enable the Future of Electric Vehicles and Fast-charging for 5G – Contributing to GaN TAM growing to \$6B² in 2026

Validation From Blue Chip Partners and Customers

Including KKR, SAS, Nexperia, Yaskawa, Marelli, Microchip, Diodes and the U.S. DoD(Navy), DOE



Ramping Commercially with Strong Manufacturing Base

Technology and Product Development completed, Integrated Manufacturing, \$24.1M FY-22 Revenues, Target >50% LT CAGR

Best-In-Class Differentiated GaN Technology + Industry's Strongest IP Position

IP Portfolio Appraised in Excess of \$200M³ Leader in Quality + Reliability, > 60 Billion Field hours, Silicon-like Reliability⁴ TGAN FET: Higher performance, easy to interface

Team Led by World-Renowned GaN Experts

Proven Leadership, 18 PhDs and Over 300 Years of GaN Expertise

191 Measured TGAN >99% efficient power stages, commercial implementations2 See slide 10 on GaN TAM Analysis

3 2021 Analysis done for GaN portfolio using Intracom Group Intellectual Property Solutions' patent valuation models based on 27 independent criteria, value consists of Transphorm's owned or exclusively licensed patents (non-exclusive patents not included)
 4 Based on field performance, low power and high power GaN, FIT (Failure in Time) < 0.2 per Billion hours



TGAN

transphorm

Investor Religions Contact: David Hanover or Jack Perkins KCSA Strategic Communications transphorm@kcsa.com

Appendices

Financials



Glossary of Terms and Abbreviations

AC – alternating current

AEC-Q101 – Automotive Electronic Council's electronic components stress qualification standard

AFSW – Aizu Fujitsu Semiconductor Wafer Solution Limited, our joint venture wafer fabrication facility located in Aizu Wakamatsu, Japan

BJT – bipolar junction transistor, a semiconductor device

Bus voltage - voltage into, out of or within connections of a power electronic system

CMOS – complementary MOS (metal oxide semiconductor), widely used semiconductor transistor architecture

D2Pak – a surface mountable version of the TO220 package

DC - direct current

Die/Chip – an individual semiconductor device on the wafer, prior to packaging EAR – Export Administration Regulation

Epi/Epiwafer/Epimaterials – GaN device layers grown on a substrate, from which active GaNbased devices are subsequently manufactured in a wafer fabrication facility

Fab – fabrication, generally referring to a semiconductor wafer fabrication facility

FET – field effect transistor, a type of switching transistor

Figure of Merit - a quantity used to characterize the performance of a device, system or method, relative to its alternatives

FIT – failure in time, referring to the expected number of device failures per billion hours of operation

GaN – gallium nitride

HEMT – high electron mobility transistor, a type of switching transistor with superior electronic properties

IGBT – insulated-gate bipolar transistor, a three-terminal power semiconductor device primarily used as an electronic switch

JEDEC – Joint Electron Device Engineering Council, an independent semiconductor engineering trade organization and standardization body that represents all areas of the electronics industry

LIDAR – light detection and ranging, a remote sensing method that uses light in the form of a pulsed laser to measure distance

Lossy – in the context of switching devices, subject to loss of power due to switching inefficiencies and other factors

MOCVD – metal organic chemical vapor deposition, a technique for layering GaN layers onto substrates such as a silicon substrate and making the starting GaN semiconductor material (i.e., an epiwafer)

Moore's law – the observation that the number of transistors in a dense integrated circuit doubles about every two years

 $\label{eq:MOSFET-metal-oxide-semiconductor} MOSFET-metal-oxide-semiconductor field-effect transistor, a type of transistor Normally Off-default position is off$

Power converters / Inverters – electronic systems used to convert electricity from AC to DC (such as a charger), DC-AC (such as an inverter) or in some cases AC-AC or DC-DC within the systems converting from one voltage level to another

PQFN – power quad flat no lead package, a compact surface mountable package used in power semiconductors

RF – radio frequency

SCR - silicon controlled rectifier, an early semiconductor switching device

Si – silicon

SiC – silicon carbide

TO – transistor outline leaded packages commonly used in power semiconductors (such as TO220, TO247)



Income Statement

Record Product Revenue, Stable NON-GAAP performance

	Ju	ne 30, 2022	March 31, 2	022		June 30, 2021
Revenue, net	s	5,156	s	4,927	S	3,216
Cost of goods sold		4,050		3,789		2,567
Gross profit		1,106		1,138		649
Operating expenses:					\mathbb{L}	
Research and development		1,740		1,632		1,823
Sales and marketing		1,083		1,047		687
General and administrative		3,317		2,917		2,743
Total operating expenses		6,140		5,596		5,253
Loss from operations		(5,034)		(4,458)		(4,604)
Interest expense		182		181		204
Loss in joint venture		582		677		1,490
Changes in fair value of promissory note						1,024
Other income, net		(445)		(317)		(270)
Loss before tax expense		(5,353)		(4,999)		(7,052)
Tax expense		-				-
Net loss	\$	(5,353)	\$	(4,999)	s	(7,052)
Net loss per share - basic and diluted	\$	(0.10)	\$	(0.09)	s	(0.17)
Weighted average common shares outstanding -						
basic and diluted		54,404,830	53,3	43,862		40,637,213

Revenue of \$5.2m in Quarter

- 10th successive quarter of product revenue growth
- Product revenue now over \$4.4m (10% q/q growth)

Gross Margins

- 22% in Q1
- Reduced government revenue in Q
- Impacted by higher cost of raw materials and continued investment in production team

Operating Expenses

- OPEX increased q/q
 - G&A increases driven by increased legal and audit fees together with recruitment costs
 - Reduced ONR as lower billings in quarter

Non-GAAP EPS (\$0.08)



Balance Sheet

Strong long term cash stability

		June 30, 2022 (unaudited)	March 31, 2022 (audited)	June 30, 2021 (unaudited)
Assets				
Current assets:				
Cash and cash equivalents	s	42,613	\$ 33,435	\$ 1,962
Restricted cash		500	500	500
Accounts receivable		3,203	2,558	2,247
Inventory		6,963	6,330	2,924
Prepaid expenses and other current assets		2,575	1,971	2,160
Total current assets		55,854	44,794	9,793
Property and equipment, net		2,199	1,649	1,832
Operating lease right-of-use assets		3,448		
Goodwill		1,056	1,180	1,303
Intangible assets, net		543	617	839
Investment in joint venture		339	143	
Other assets		291	263	267
Total assets	\$	63,730	\$ 48,646	\$ 14,034
Liabilities and stockholders' equity (deficit)				
Current liabilities:				
Accounts payable and accrued expenses	s	4,674	\$ 3,588	\$ 3,744
Deferred revenue		354	346	5 1,016
Accrued interest		182	180	166
Accrued payroll and benefits		1,120	1,171	1,582
Operating lease liabilities		521		-
Unfunded commitment in joint venture		-		- 1,339
Development loan		-		- 8,000
Revolving credit facility		12,000	-	-
Total current liabilities		18,851	5,285	5 15,847
Revolving credit facility, net of current portion		-	12,000	12,000
Promissory note		-		- 17,190
Operating lease liabilities, net of current portion		2,941		
Total liabilities		21,792	17,285	5 45,033
Commitments and contingencies				
Stockholders' equity (deficit):				
Common stock		6	5	5 4
Additional paid-in capital		227,512	211,190	145,332
Accumulated deficit		(183,991)	(178,638) (175,455
Accumulated other comprehensive loss		(1,589)	(1,196) (884
Total Stockholders' equity (deficit)		41,938	31,361	(31,003
Total liabilities and stockholders' equity (deficit)	\$	63,730	\$ 48,646	\$ 14.034

Notables

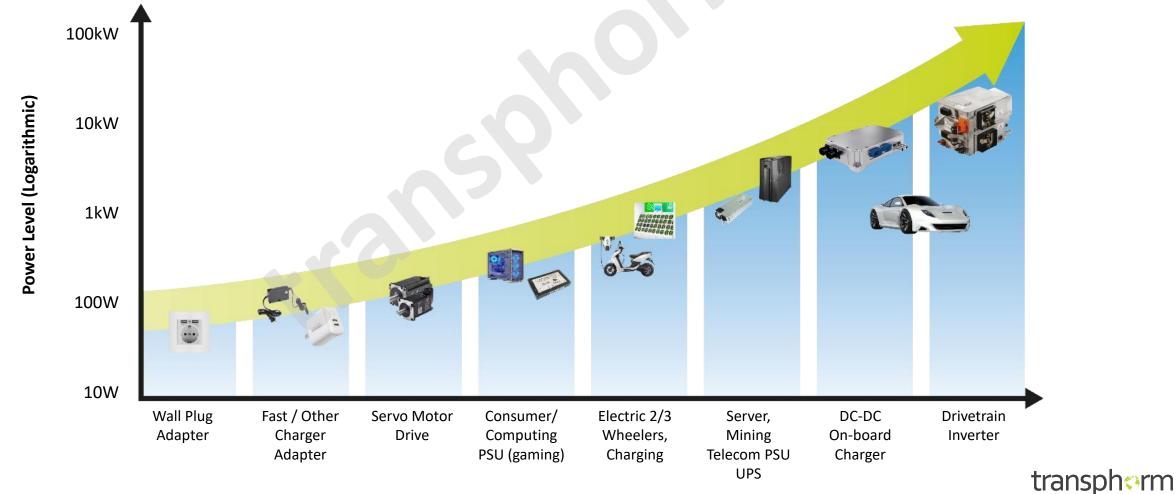
- Cash and cash equivalents of \$43.1m
 - Greenshoe raised \$16m before fees (\$15.7m after fees)
 - Offset by ongoing operational burn \$6.1m before CAPEX (flat to Q4'FY22)
- Inventory increased to support backlog growth
- Yaskawa loan (\$15m) converted to equity
- Development loan deliverables met
- Revolving credit facility (\$12m) due Q1FY24

Solid increase in trading volume



Comprehensive GaN Product Portfolio: 45 W to +10 kW

TGAN Core Platform Spanning the Power Spectrum: Wide breadth of 650V, 900V JEDEC/AEC-Q101 Qualified Products, 1200V and short circuit in R&D



NASDAQ: TGAN

TGAN: Si like ease of use Expands Partnership in 45-250W Solutions

	Design Company, Topology, and Power Density													
45 W			65 W			90 to 110 W			120 to 150 W			200-250 W		
Design	Topology	W/in ³	Design	Topology	W/in³	Design	Topology	W/in ³	Design	Topology	W/in ³	Design	Topology	W/in ³
transph <u>o</u> rm.	QRF	24	transph <u>o</u> rm.	QRF	25	transphorm	PFC+QRF	18*	DICOES	PFC/LLC	16	transphorm.	PFC/LLC	25 (PCB)
Exter	rnal and In	-wall	Silanna 🕈	ACF	30	Silanna	ACF	20	New	PFC/LLC	15*	New	PFC/LLC	15*
Suppo	rted by pa	rtners	DECDES	ACF	30	DIODES	ACF	20	Supported by partners			Supported by partners		
								and the						

100W

* Including full casing **150W**

240W

transphorm

NASDAQ: TGAN

Leadership in High-Power GaN – Secured new PO >500,000 units

Efficient, Reliable, High Performance, Patented GaN Architecture

Block Chain Computing – Power Hungry Systems requiring Titanium efficiency



- Consumes ~120 TWh, equivalent to small country
- TGAN solutions can enable up to 1% higher efficiency
- 230 V_{AC} (> 125 lbs of CO₂ emissions / TGAN Device¹)
 - Greater than 50,000 metric tons in 2022

Data Center Server Power – We have enabled Titanium performance for > 4 years





transphorm

NASDAQ: TGAN

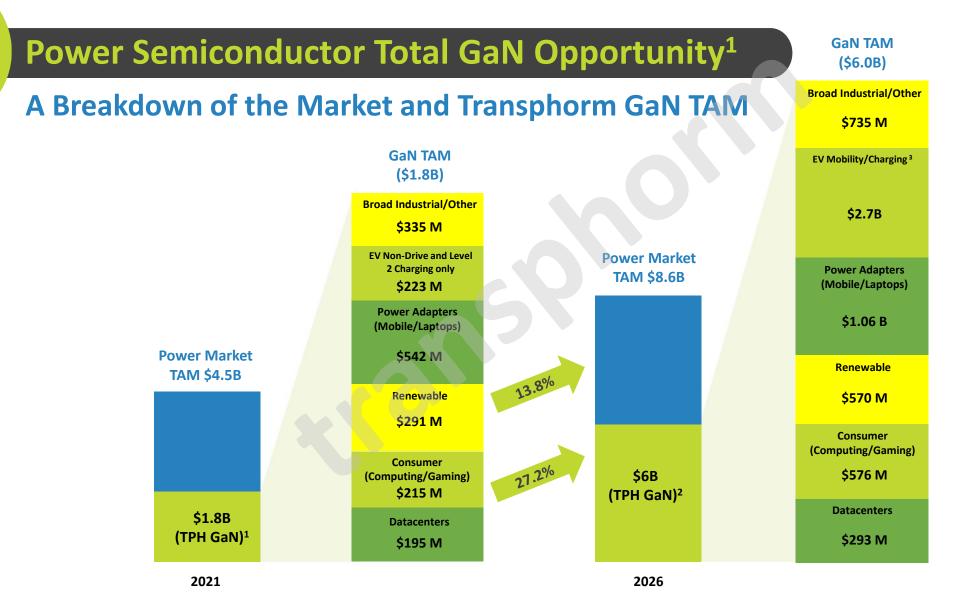
- 5 MW Data center, \$103K saved / year, 397 tons reduced carbon footprint²
- Regulations like EU Ecodesign³ in 2023 expected to accelerate GaN adoption
 - Increased order from existing customer

2) Based on existing rectifiers with 92% efficiency | Source: EPA estimated one kWh produces 1.52 pounds of carbon dioxide (excl. line-losses).

3) European Union's Ecodesign Directive (Directive 2009/125/EC)

Notes:

¹⁾ Based on company estimates done for a 5MW data center.



1 Market access based on current, future device offerings with operations to support shipments. Does not include the adoption of GaN technology nor Transphorm's yearly adoption rate

2 Shows the breakout; potential GaN market sizes, does not include any adoption rate 3 Includes modules for EV inverter and EV fast charging starting in 2024 and beyond 4 See appendix for references

28

Transphorm Advantage: Enabling Customers by Taking GaN Benefits to the Next Level

Faster, Smaller, More Efficient and Robust Solutions

Intrinsic Benefits of GaN							
Performance	 Field-proven best-in-class efficiency Demonstrated and in volume over wide power levels 						
Quality & Reliability	 JEDEC + AEC-Q101, best-in-class robustness < 0.2 FIT > 60B hours 						
Volume Production Capability	 In-house GaN supply, vertically integrated value chain Capacity to support higher unit volumes 						
Comprehensive Product Portfolio	 Products span low-to-high power, 45W to +10kW Only company with 900V GaN, 1200V and short circuit in R&D 						
Ease of Drivability and Design-in	 Compatibility with standard Silicon packages w/ superior thermal heatsink capability Growing number of reference designs and IC partners 						
Patent & IP Coverage	 Industry's strongest GaN IP position with >1K patents From material and process to design and application 						

transphorm

NASDAQ: TGAN

29

Myths/Mis-information

Myths Clarified: "IC" or Discrete Integrated or Other – Performance/Ease of Use/Reliability/Cost is what matters



Fact: Customer/Application demands Normally off Transistor.

TGAN FETs are Normally Off - just like MOSFETS TPH GaN FET vs. GaN E-mode/IC Performance

Fact: GaN FET solution proven higher performance.

For example, in comparable adapter solutions. Higher power: TGAN wins (e-mode not there today) Drivers/ Integration

Fact:

Many modern controllers have drivers integrated (free)

TGAN FETs – Integrated Si

TGAN FETs – No extra driver or interfacing need, and where drivers needed, it is a Silicon-like interface.